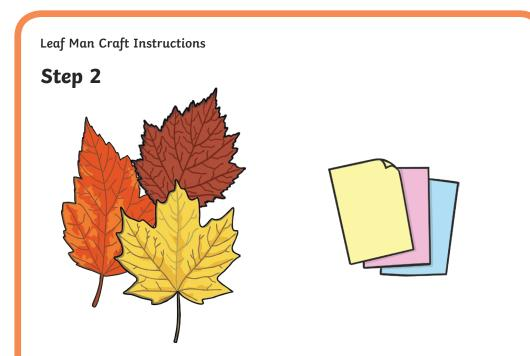


Go outside and collect some autumn leaves. Try to find lots of different colours, shapes and sizes.



Choose a piece of coloured paper or card. Carefully choose which leaves you are going to use.

You need:

1 face


1 body

2 arms

2 legs

2 feet

Arrange the leaves on the paper/card in the shape of a body.




Use the glue to stick on the leaves in the shape of a body.

Leaf Man Craft Instructions

Step 4



Carefully stick on two googly eyes and draw a mouth, then leave to dry.



Finally, use your scissors to cut around the leaf man, leaving a border all the way around.